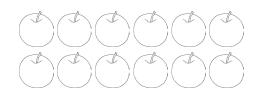

Doubling and Halving


12

16

22







Double 12 is _____

Double 16 is _____

Double 22 is _____

Half of 12 is _____


Half of 16 is _____


Half of 22 is _____

24

28

30





Double 24 is _____

Double 28 is _____

Double 30 is _____

Half of 24 is _____

Half of 28 is _____

Half of 30 is _____